# Smoothing the Path to Compliance with Lighting Global Quality Standards

APRIL 11, 2019





#### **Presenters**



Ari Reeves (CLASP)



**Lauren Boucher** (CLASP)



Ana Luisa (Luli) Sosa (CLASP)



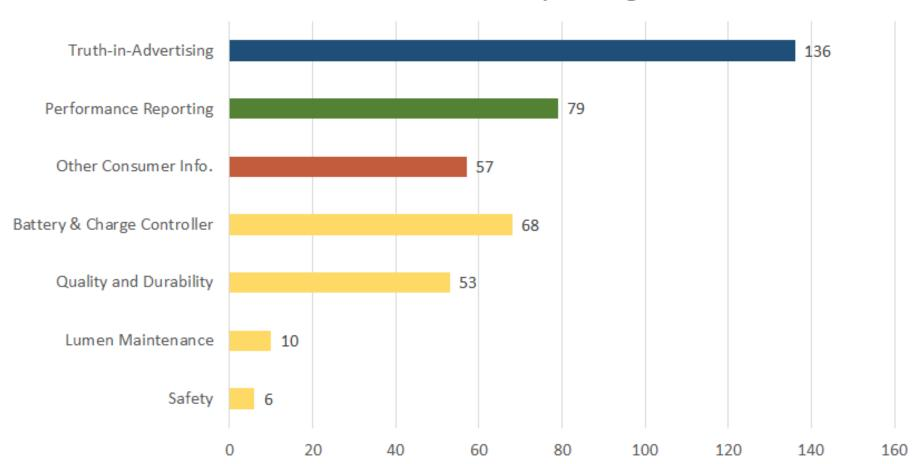
**Riley Macdonald (CLASP)** 



**Kimberly Thorpe** (Schatz Energy Research Center)

#### Why Are We Here?

#### Number of Failures in Market Entry Testing 2010-2017



Source: Unpublished analysis of Lighting Global Quality Assurance data

## **Goals for Today**

- Become more familiar with the consumer-facing information requirements of the Lighting Global Quality Standards
- Hear tips about how to ensure compliance
- Discover common mistakes for non-compliance
- Learn where to get help in the future

## **Agenda**

- 1. Consequences of failure
- 2. Document introduction
- 3. Overview of the four aspects of consumerfacing information requirements
- 4. Q&A
- 5. Request for feedback on Compliance Guide



## **Consequences of Failure**

When product(s) do NOT FULLY meet the Quality Standards due to easily addressable issues that do not require retesting:

- A. Product(s) receive a Conditional Pass.
- B. Manufacturers must correct the issue to access and/or maintain program support. This leads to increased program costs and extra coordination time to:
  - Submit an action plan
  - Make the required changes to the product's advertising/marketing materials
  - Verify the changes have been made
  - Warehouse inspection (for repeated failures only)

For more information please read the <u>Conditional Pass Policy</u>


## **Introducing: The Lighting Global QA Compliance Guide**





## LIGHTING GLOBAL QUALITY STANDARDS:

A Guide to Complying with Consumer-facing Information Requirements



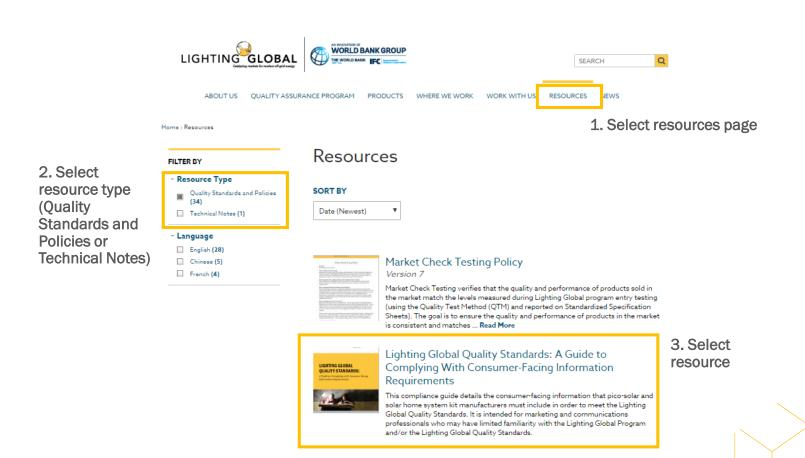
Please email us at qu@lightingglobal.org with any questions or comments. We are happy to review consumer facing documentation at any time to determine whether it meets the Lighting Global Quality Standards.

- Simple
- Easy-to-Use
- Informative

Consulting this document early in the Quality
Verification process will save you time and resources

## **Where Can I Find the Compliance Guide?**

#### www.lightingglobal.org



#### **Document Preview**



#### 1. Truth in Advertising







#### **3. Minimum Warranty Terms**







2. Performance Reporting Requirements



4. Other Consumer-Facing Information Requirements



Consumer-facing claims about the product's performance and other characteristics must be accurate, whether on the package or user manual, in online advertising, sales collateral or elsewhere.

For more information, please read the Lighting Global Quality Standards for <u>Solar Home System Kits</u> and <u>Pico-PV Products</u>.



#### TRUTH IN ADVERTISING

#### Do

- Advertise numerical values within 15% of the tested values.
- Include the brightness setting and run time type (full-battery or solar) for run time advertisements.\*
- Check the Standards to verify claims about water/physical protection (e.g. waterproof) match the tested IP level.

## **Don't**

- Include misleading or conflicting information on the packaging, user manual, website, or other sales collateral.
- Advertise the battery's time to full charge without including efficiency loses.

<sup>\*</sup>Unless it's solar run time on the brightest setting



Product packaging must accurately report certain key product features and performance metrics.



#### **Pico-Solar Products**

- Light Output (Im) on the brightest setting
- Solar Run Time (hours) on brightest setting
- Impact of mobile phone charging or other auxiliary appliances on product performance



#### **Solar Home System Kits**

PV module peak power (W)

For more information, please read the <u>Performance</u> <u>Reporting Requirements Policy</u>.



## PERFORMANCE REPORTING REQUIREMENTS

#### Do

- Include the required performance metrics specified for pico-solar products and SHS kits.
- Advertise the solar run time for pico-solar products to include all light points on their highest setting.
- Include a company name, model number and/or unique product name.

#### Don't

 Present the required performance metrics in a different style than other advertisements on the packaging.



The product must be backed by a consumer-facing warranty of a certain minimum duration from date of purchase by the end user.



#### **Pico-Solar Products**

Minimum duration: 1 year for the entire product, including the battery



#### **Solar Home System Kits**

Minimum duration: 2 years for the main system (PV module, control box, cables and lights, system battery); 1 year for everything else

Additional warranty requirements can be found in the Lighting Global Standards for <u>Pico-Solar Products</u> and <u>Solar Home System Kits</u>, and on the <u>Performance Reporting Requirements</u>





#### <u>Do</u>

- Include consumer-facing warranty terms on the product packaging, user agreement, or warranty card at the time of purchase.
- Provide adequate minimum warranty periods and coverage that begins on the date of purchase by the end user.
- Explain how the warranty can be accessed (return to point of purchase/distributor/service center, etc.), and how it will be executed (repair, replacement, etc.)

## **Don't**

- Provide contradictory information about warranty length.
- Set fixed end dates for the warranty period. For example, you cannot say "this warranty is valid between DD/MM/YYYY and DD/MM/YYYY".



Other pieces of information are also required on consumerfacing materials like the product packaging and user manual. Please read the:

- Integrated Water Protection Assessment for more details about Water Protection Warning Label Requirements.
- Quality Standards for SHS kits for more detail on additional user manual requirements and specifications for components that may require replacement.
- <u>Communications and Branding Guidelines</u> for more details on how companies with quality verified products can reference the World Bank Group's lighting programs in their marketing communications tools and materials.



#### Water Protection Warning Label Requirements.

#### Do

- Include a warning label about water protection when product doesn't meet required IP levels.
  - State the product must be kept dry and provide instructions for care after water damage exposure.
  - Use graphics in the instructions
     (Recommendation).

### **Don't**

 Advertise your product qualitatively (i.e. waterproof, or water resistant)
 without understanding the IP Level required for this claim For example, if the product is advertised as "waterproof" it must meet IPX7.

#### Some additional requirements for SHS Kits

#### <u>Do</u>

- Present instructions for installation, use, and troubleshooting of the system in the user manual.
  - Include appropriate placement and installation information for the PV module
- Include clear statement about battery replacement on the product packaging.

#### Don't

 Present insufficient component replacement information. For example, don't forget to include directions as to how the consumer can get components (including battery) replaced at service centers, both during and post warranty.



## OTHER CONSUMER-FACING INFORMATION REQUIREMENTS


#### **Communications and Branding Guidelines**

#### Do

- Use any of the pre-approved phrases in marketing, communication, sales, and other, materials:
  - This product meets/has passed the Lighting Global Quality Standards;
  - Third-party test results
     verification for product are
     available at
     www.lightingglobal.org/products/product-name/

#### Don't

- Advertise a product as certified/approved/ supported/recommended by Lighting Global or its affiliates.
- Use the Lighting Global logo in any consumer-facing materials without prior authorization.



# Questions?

#### **Keep in Touch with the QA Team**

#### 1. Review the compliance guide

https://www.lightingglobal.org/resource/consumer-facing-standards-compliance-guide/

2. Submit your feedback and questions

Email qa@lightingglobal.org

3. Submit your consumer-facing materials for review

Email qa@lightingglobal.org

4. Subscribe to the LGQA newsletter to stay in touch and up-to-date





# Thank You

We appreciate your commitment to quality!







